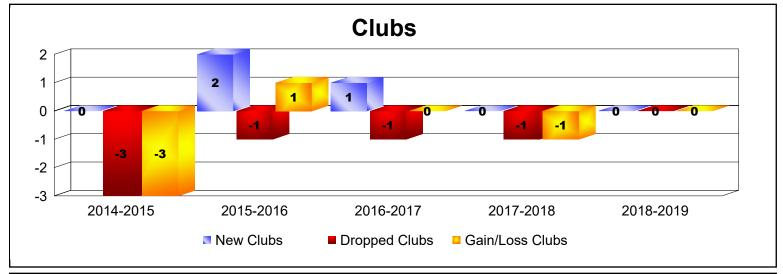
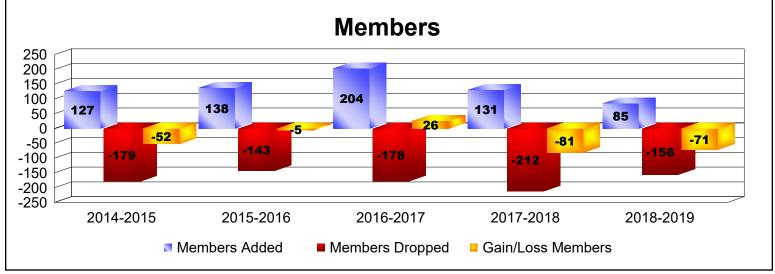
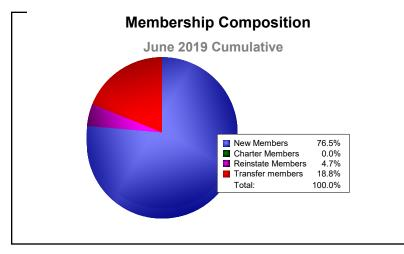
District 25 G

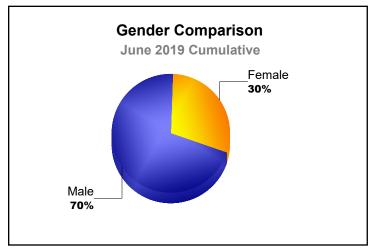
As of June 2019 Cumulative

Year	New Clubs	Dropped Clubs	Gain/ Loss Clubs	New Members	Charter Members	Reinstate Members	Transfer Members	Total Member Added	Total Members Dropped	Gain/ Loss Members
2014-2015	0	-3	-3	112	0	8	7	127	-179	-52
2015-2016	2	-1	1	84	47	4	3	138	-143	-5
2016-2017	1	-1	0	158	38	7	1	204	-178	26
2017-2018	0	-1	-1	123	0	6	2	131	-212	-81
2018-2019	0	0	0	65	0	4	16	85	-156	-71
Average	1	-1	-1	108	17	6	6	137	-174	-37









MBR0065 Page 1 of 1 10/23/2019 1:29:18PM